



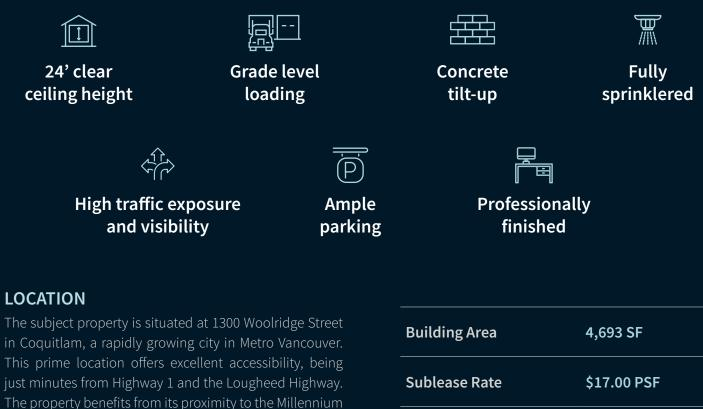
## For sublease

#8-1300 Woolridge Street, Coquitlam

4,693 SF Commercial Space with Grade Loading

## **PROPERTY HIGHLIGHTS**

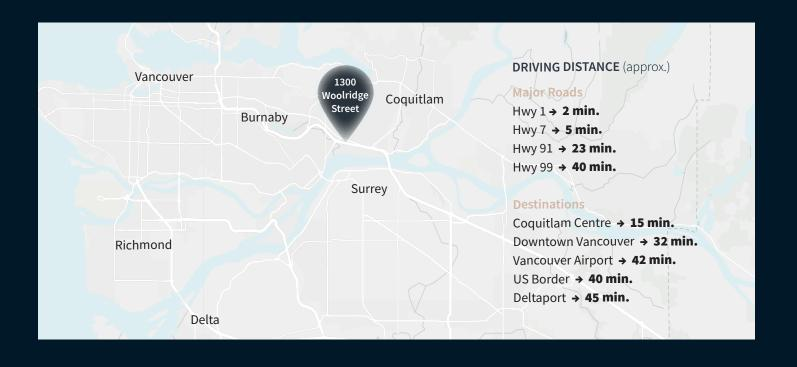
This property has been professionally updated with quality finishings for the office space, showroom area and second floor area. New lighting, t-bar, fresh paint and resurfaced floors, this space is turnkey for any new business to take over.




## LOCATION

in Coquitlam, a rapidly growing city in Metro Vancouver. This prime location offers excellent accessibility, being just minutes from Highway 1 and the Lougheed Highway. The property benefits from its proximity to the Millennium Line's Burquitlam SkyTrain station, providing quick connections to Vancouver, Burnaby, and other parts of the Lower Mainland. Additionally, it's conveniently close to shopping centers, parks, and other amenities, making it an attractive location for both businesses and residents.


Building Area	4,693 SF
Sublease Rate	\$17.00 PSF
Operating Costs	\$8.99 PSF
Sublease Term	Expiring January 31, 2027























Jonathan Jassebi\* Vice President Jonathan.Jassebi@jll.com +1 (778) 883 8667



Click/scan to view team listings

©2025 Jones Lang LaSalle Real Estate Services, Inc. All rights reserved. \* Personal Real Estate Corporation